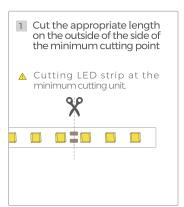
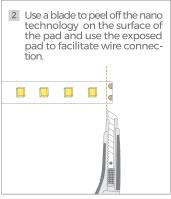

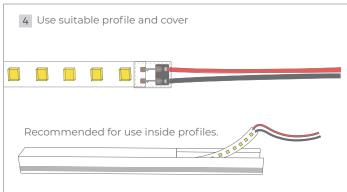
### INSTRUCTION MANUAL





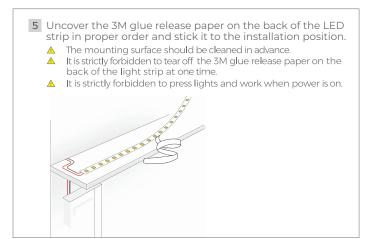




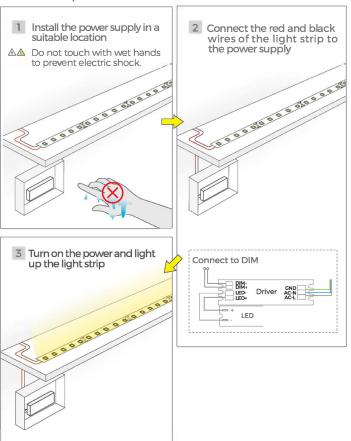
#### NB!

Using the connectors will reduce the protection to IP20 at the connection point.

When installing in humid environments and outdoors, we recommend soldering in combination with silicone glue at all connection points. This is to maintain the IP degree of the strip which is IP65.



### Turn on the power







ONE LED-STRIP FOR ALL PURPOSES



TIME SAVING -STRAIGHT FROM THE BOX



IP65 NANO COATING



PLUG AND PLAY COMPATIBLE



LESS WASTE



RUN UP TO 15M ON ONE SUPPLY



wwww.qlight.no

# Note

























## **Installation Precautions**

Install in the space without chemicals like sulfur, acid. halogen.



The quality of atmosphere should not be lower than the national secondary standard.





To ensure the luminous effect, every five meters long strip should be connected to a driver.

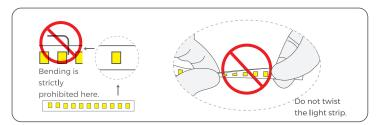




# **Product Warranty**

- A warranty period of five years is provided for products in normal use. For any faults arising during the period that are approved to be quality issue after inspected by our company, a product of the same model will be replaced for free.
- The warranty does not cover any of the following situations:
- (1) Any product damage due to usage not allowed in the instructions.
- (2) Any product damage due to disassembling or wrong operations by the user.
- (3) Severe appearance damage or deformation of the product.

When the product is installed, the bend should be avoided just at the position of the LED or other components, so as not to easily damage the product and affect the service life of the product.



For non-replaceable light sources:

"The light source of this luminaire is not replaceable; when the light source reaches its end of life the whole luminaire shall be replaced":



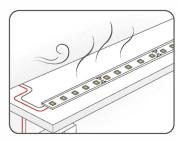
To ensure the long life span of strip, please do not pull the strip or driverwire hard during installation and using.

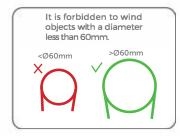


In order to ensure the life and reliability of the light strip, please do not bend it in an arc less than 60mm in diameter. and do not fold it in half to avoid damage to the lamp beads or break



To avoid the damaged components caused by surge voltage or unstable current, please use the stable driver to power up the strip.





During the installation process of the product, the product can not rub with other objects.lt will cause the damage of nanolayer.

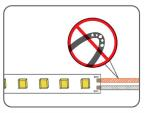


## NBI

UV light can damage the product. It will cause aging of nanolayer on the product and lead to the product can not be waterproof. This will seriously affect the life of the product.



During the installation process of the product, a little white powder will appear in some parts. The white powder is the Nanolayer peeled off when the wire is bent. Therefore, the wire should not be bent excessively during the installation process.





Please pay attention to the operation, whenthe power is working, do not touch the AC power terminal to prevent electric shock.



Light strip products will release a lot of heat during use, and the product must be used in a ventilated environment.



During the installation process, pay attention to the positive and negative poles of the powercord, and do not connect them wrongly. The power output must be consistent with the product voltage.

